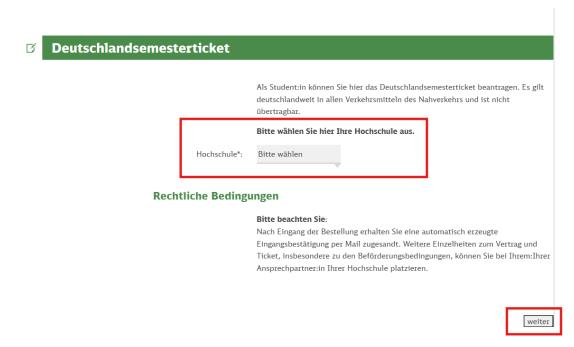


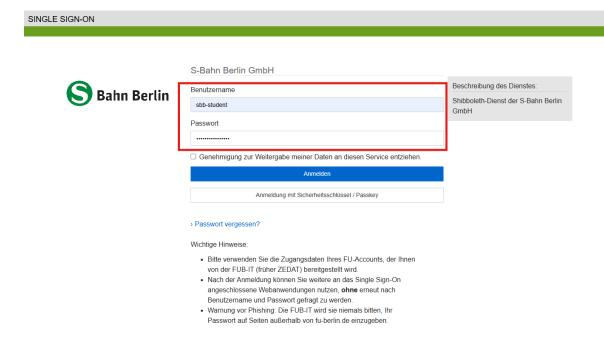
## Germany Semester Ticket on your cell phone - how it works

## Step 1: Order on the website

- 1. go to abo-antrag.de/Studium
- 2. select your <u>university</u> for identification and click on "Weiter"



3. log in with your **university credentials** on the login screen of your university. (here for example the FU login mask)





4. an overview with the product information will appear. Confirm this by clicking on "Weiter"



5. also confirm the tariff area by clicking on "Weiter"





6. in the next step, you can change your title or leave it at "keine Angabe". Click the "Weiter" button

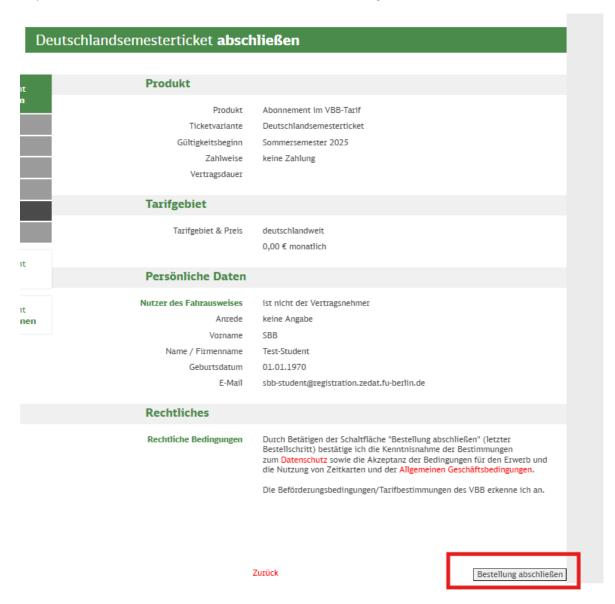


7. confirm the legal conditions by clicking the "Weiter" button





8. you will receive another overview and click on "Bestellung abschließen"

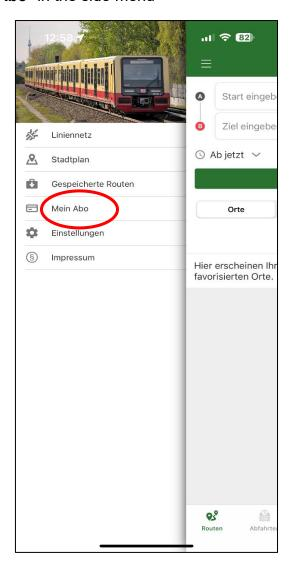


9. After completing your order, you will receive an e-mail with all the relevant information about your Germany Semester Ticker.



## Step 2: Display in the app

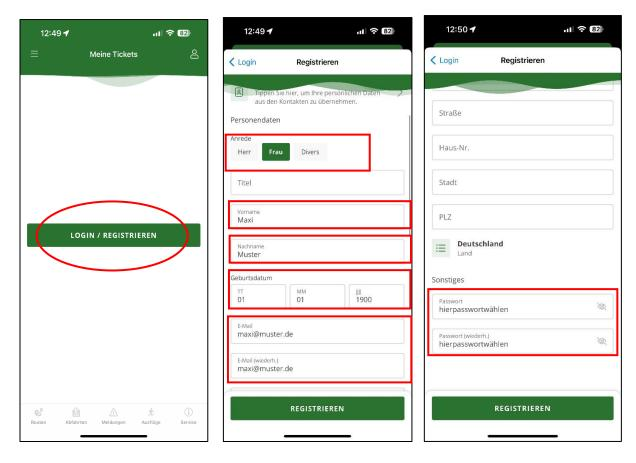
- 1. download the <u>S-Bahn Berlin app</u> or, if you have already done so, update to the latest version (**Android: 4.2.2, iOS: 4.1.5**)
- 2. click on "Mein Abo" in the side menu



- 3. click on Login/Register and register with the following details:
  - Salutation
  - First name
  - Last name
  - Date of birth
  - E-mail address (you must enter your university e-mail address here!)
  - Choose your personal password



## You can leave the other fields blank.



- 4. you will receive an e-mail with an <u>activation link</u> for your account. Click on the link to activate your account
- 5. log in to the app under "Mein Abo" with your login details
- 6. your ticket is now displayed

The first delivery of the ticket to the app takes place at the latest at the beginning of the respective semester. The ticket is updated monthly (only displayed for the current month). In order for the travel authorization to be delivered, the cell phone must be switched on and connected to the Internet. If the cell phone cannot be reached at the time the travel authorization is updated, the update will take place after the cell phone is switched on again and connected to the Internet.





